MPS

Responsible Investment - Advance

High Risk

(Growth)

31.08.2024

Platform



Objective

The portfolio has the dual objective of aiming to generate capital growth over the longer term, while following the Responsible Investment Advance approach. The portfolio provides exposure to capital markets through a diversified range of UK and international investments. Equity exposure is likely to range between 90-100%.

Key facts

Inception date*	January 2022		
No. of holdings (incl. cash)	23		
Currency	£		
Overall portfolio yield**	1.25%		

Charges

Platforms provide a convenient way of holding and reporting on investments in your portfolio.

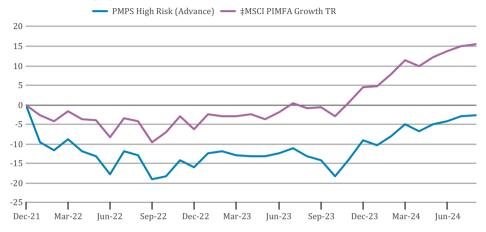
Please refer to your platform of choice directly for the applicable fees, costs and charges.

Underlying charges may apply which will vary according to the specific assets within the portfolio (for example internal fund manager charges on funds held).

Performance

Past performance data is not representative of past performance on different platforms. The past performance data detailed opposite relates to the Managed Portfolio Service (MPS) using Morningstar/‡MSCI PIMFA information. The past performance stated in this factsheet does not necessarily represent the past performance of the MPS on all platforms. This is because MPS on platforms will vary in portfolio composition due to the differing availability of investments on different platforms.

Performance (%)



Discrete 12 month performance to 31 August (%)	2020	2021	2022	2023	2024
PMPS High Risk (Advance)				-0.32	12.09
‡MSCI PIMFA Growth TR				3.42	16.43
Relative performance				-3.74	-4.48

Cumulative performance to 31.08.2024 (%)	3M	6M	1Y	3Y	5Y	Since inception*
PMPS High Risk (Advance)	2.51	5.80	12.09			-2.55
‡MSCI PIMFA Growth TR	2.87	7.08	16.43			15.40
Relative performance	-0.49	-1.42	-4.48			-18.07

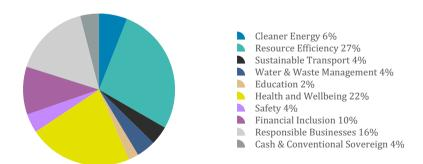
Past performance is not a reliable indicator of future results.

 $Sources: Brooks\ Macdonald/Morningstar/{\ddagger MSCI\ PIMFA}\ as\ at\ 31.08.24.$

All performance figures shown on this factsheet are net of underlying fund charges but gross of Brooks Macdonald's management fees and adviser charges. Deduction of these fees and charges will impact on the performance shown.

Sustainability Themes

On a biannual basis we assess the product and service alignment of all of the underlying holdings in the portfolio against our eight sustainability themes, the results of this are shown in the pie chart below. Holdings that have a looser thematic alignment but are making their business models more sustainable are included in the 'responsible businesses' category. For more information on our eight sustainability themes please refer to our RIS bi-annual report.



Information as of 01/04/2024

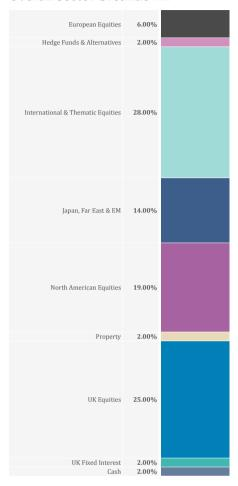
 $[\]ensuremath{^{**}}$ The yield reflects historic distributions declared over the past twelve months.

MPS High Risk (Growth)

Contact Information

T: 020 7499 6424 E: info@brooksmacdonald.com 21 Lombard Street London EC3V 9AH

Overall sector breakdown



Portfolio holdings

Fund	%
EdenTree Responsible and Sustainable Euro	6.00
Foresight Global Real Infrastructure	2.00
CT Responsible Global Equity	5.00
CT Responsible Global Equity	6.00
Federated Hermes Sustainable Global Equit	6.00
Ninety One Global Environment	6.00
Schroder Global Sustainable Value	5.00
Aikya Global Emerging Markets	2.00
HC Cadira Sustainable Japan Equity	6.00
Impax Asian Enviromental	2.00
Stewart Investors Asia Pacific Sstbv	4.00
AB Sustainable US Thematic	5.50
Brown Advisory US Sustainable Growth	8.00
Legg Mason Clearbridge US Equity Sustaina	5.50
Foresight Sustainable Real Estate Securit	2.00
CT Responsible UK Equity	5.00
EdenTree Responsible and Sustainable UK	5.00
Liontrust Sustainable Future UK Growth	4.00
NinetyOne UK Sustainable Equity	5.00
Royal London Sustainable Leaders Trust	6.00
TwentyFour Sustainable Short Term Bond	1.00
Vanguard UK Government Bond Index	1.00
Cash (£)	2.00

Important information

Brooks Macdonald is responsible for managing the MPS model portfolio on a discretionary basis in accordance with the stated investment objectives and risk profile for the MPS portfolio. The professional adviser is responsible for advising the client as to the selection of an MPS portfolio and for assessing the suitability of the chosen MPS portfolio for the client on an ongoing basis.

Investors should be aware that the price of investments and the income from them can go down as well as up and that neither is guaranteed. Investors may not get back the amount invested. Past performance is not a reliable indicator of future results. Changes in rates of exchange may have an adverse affect on the value, price or income of an investment. Investors should be aware of the additional risks associated with funds investing in smaller companies.

The information in this document does not constitute advice or a recommendation and you should not make any investment decisions on the basis of it. This document is for the information of the recipient only and should not be reproduced, copied or made available to others. Brooks Macdonald, its subsidiaries and/or their officers, directors and employees may also own and trade in the underlying assets.

All performance figures shown on this factsheet are net of underlying funds' ongoing charges (OCF) but gross of Brooks Macdonald's management fees and adviser charges. Deduction of these fees and charges will impact on the performance shown.

Please note that changes made within each risk portfolio will affect all clients within that profile simultaneously.

‡MSCI makes no express or implied warranties or representations and shall have no liability whatsoever with respect to any MSCI data contained herein. The MSCI data may not be further redistributed or used as a basis for other indexes or any securities or financial products. This report is not approved, endorsed, reviewed or produced by MSCI. None of the MSCI data is intended to constitute investment advice or a recommendation to make (or refrain from making) any kind of investment decision and may not be relied on as such.

© FinaMetrica Pty Ltd. Risk tolerance scores were mapped to the funds' strategic asset allocations as at 30.06.2024. The mappings are only for use by financial advisers licensed to use FinaMetrica's risk profiling system and do not constitute financial advice. Financial advisers must satisfy themselves that the funds' current asset allocations reflect the risk/return expectations of the funds when mapped. Brooks Macdonald does pay FinaMetrica for the mappings in the table however these mappings are calculated independently by FinaMetrica. The stated 'DT risk level' is the risk level attributed to the model portfolio by a third party, Distribution Technology Limited ("DT") following DT's analysis. The stated 'DT risk level' is valid as at the stated date; however, market fluctuations can mean the level of risk in the portfolio might change over time. Brooks Macdonald has not verified the risk level attributed to the model portfolio by DT and makes no warranty as to its accuracy. Accordingly, Brooks Macdonald will not accept any liability arising from any reliance on the stated DT risk level.

This service is provided by Brooks Macdonald Asset Management Limited which is authorised and regulated by the Financial Conduct Authority. Registered in England No 03417519. Registered office: 21 Lombard Street, London, EC3V 9AH.

Brooks Macdonald is a trading name of Brooks Macdonald Group plc used by various companies in the Brooks Macdonald group of companies. Brooks Macdonald Group plc is registered in England No 04402058. Registered office: 21 Lombard Street, London, EC3V 9AH.

More information about the Brooks Macdonald Group can be found at www.brooksmacdonald.com.