# **BM Volatility Managed Portfolio 5**

# **Income and Growth** 31.08.2024

**Platform** 



### Objective

The primary objective of the portfolio is to provide a combination of income and capital growth over the longer term. The portfolio provides exposure to capital markets through a diversified range of UK and international investments. The portfolio aims to target the volatility of Dynamic Planner Portfolio Risk Level 5, reviewed on a quarterly basis.

### Key facts

Inception date*	July 2016
No. of holdings (incl. cash)	31
Currency	£
Overall portfolio yield**	2.15%
Ongoing charges (OCF)	
Annual management charge	0.25%

#### Charges

Platforms provide a convenient way of holding and reporting on investments in your MPS

Please refer to your platform of choice directly for the applicable fees, costs and charges.

Underlying charges may apply which will vary according to the specific assets within the MPS portfolio (for example internal fund manager charges on funds held within MPS)

#### Performance

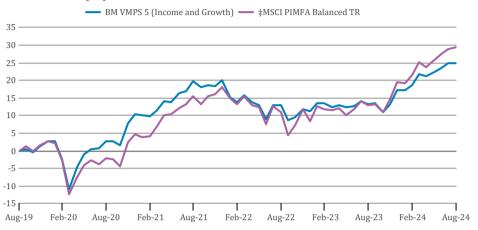
Past performance data is not representative of past performance on different platforms. The past performance data detailed opposite relates to the Managed Portfolio Service (MPS) using Morningstar/‡MSCI PIMFA information. The past performance stated in this factsheet does not necessarily represent the past performance of the MPS on all platforms. This is because MPS on platforms will vary in portfolio composition due to the differing availability of investments on different platforms.

#### Platform Availability

- The Aegon Platform
- Aviva
- Fidelity FundsNetwork
- Hubwise
- Nucleus
- Standard Life Elevate
- Standard Life Wrap

\*\*The yield reflects historic distributions declared over the past twelve months.

# Performance (%)



Discrete 12 month performance to 31 August (%)	2020	2021	2022	2023	2024
BM VMPS 5 (Income and Growth)	2.69	16.60	-5.57	0.12	10.42
‡MSCI PIMFA Balanced TR	-2.13	17.99	-3.98	1.83	14.60
Relative performance	4.82	-1.38	-1.59	-1.71	-4.21

Cumulative performance to 31.08.2024 (%)	3M	6M	1Y	3Y	5Y	Since inception*
BM VMPS 5 (Income and Growth)	2.27	5.26	10.42	4.39	25.00	65.40
‡MSCI PIMFA Balanced TR	2.80	6.41	14.60	12.05	29.39	67.22
Relative performance	-0.57	-1.19	-4.21	-7.69	-4.43	-1.88

Past performance is not a reliable indicator of future results.

Sources: Brooks Macdonald/Morningstar/‡MSCI PIMFA as at 31.08.24.

All performance figures shown on this factsheet are net of underlying fund charges but gross of Brooks Macdonald's management fees and adviser charges. Deduction of these fees and charges will impact on the performance shown.

# BM Volatility Managed Portfolio 5

#### Income and Growth

#### Brooks Macdonald investment team



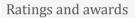
Mark Shields Investment Director, Multi-Asset



**Frank Atkins**Investment Director,
Multi-Asset



Alex Chittenden
Investment Manager,
Multi-Asset

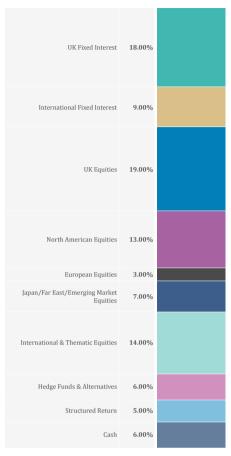








#### Overall sector breakdown



## Portfolio holdings

_	
Fund	%
Allianz Gilt Yield	2.00
L&G Short Dated Sterling Corporate Bond I	4.00
L&G Sterling Corporate Bond Index	2.00
Royal London Short Duration Gilts	5.00
Royal London Short Term Fixed Income Enha	5.00
L&G Global Inflation Linked Bond Index Fu	2.00
Vanguard Global Bond Index	4.00
Vanguard US Government Bond Index	3.00
Artemis UK Select	3.00
JOHCM UK Equity Income	2.00
LionTrust UK Special Situations	2.00
Threadneedle UK Equity Income	4.00
Vanguard FTSE UK All Share Index	8.00
Dodge & Cox US Stock Fund	3.00
Fidelity Index US	4.00
JPM US Equity Income	3.00
T Rowe Price US Smaller Companies	3.00
L&G European Index Trust	3.00
Hermes Asia ex-Japan Equity Fund	2.00
L&G Japan Index Trust	2.00
Stewart Asia Pacific Leaders	3.00
AXA Framlington Global Technology	2.00
Fidelity Index World	5.00
Guinness Global Equity Income	3.00
L&G Global Health & Pharmaceuticals Index	3.00
Ninety One Global Environment	1.00
AHFM Uncorrelated Strategies	3.00
Fortem Absolute Return Fund	3.00
AHFM Defined Returns	3.00
Fortem Cap Progressive Growth	2.00
Cash (£)	6.00

# Important information

Brooks Macdonald is responsible for managing the MPS model portfolio on a discretionary basis in accordance with the stated investment objectives and risk profile for the MPS portfolio. The professional adviser is responsible for advising the client as to the selection of an MPS portfolio and for assessing the suitability of the chosen MPS portfolio for the client on an ongoing basis.

Investors should be aware that the price of investments and the income from them can go down as well as up and that neither is guaranteed. Investors may not get back the amount invested. Past performance is not a reliable indicator of future results. Changes in rates of exchange may have an adverse affect on the value, price or income of an investment. Investors should be aware of the additional risks associated with funds investing in smaller companies.

The information in this document does not constitute advice or a recommendation and you should not make any investment decisions on the basis of it. This document is for the information of the recipient only and should not be reproduced, copied or made available to others. Brooks Macdonald, its subsidiaries and/or their officers, directors and employees may also own and trade in the underlying assets.

All performance figures shown on this factsheet are net of underlying funds' ongoing charges (OCF) but gross of Brooks Macdonald's management fees and adviser charges. Deduction of these fees and charges will impact on the performance shown.

Please note that changes made within each risk portfolio will affect all clients within that profile simultaneously.

‡MSCI makes no express or implied warranties or representations and shall have no liability whatsoever with respect to any MSCI data contained herein. The MSCI data may not be further redistributed or used as a basis for other indexes or any securities or financial products. This report is not approved, endorsed, reviewed or produced by MSCI. None of the MSCI data is intended to constitute investment advice or a recommendation to make (or refrain from making) any kind of investment decision and may not be relied on as such.

This portfolio was analysed by Distribution Technology in August 2024 as having a DT rating of 5. This risk ratings set out in this document have been prepared by Distribution Technology Limited ("DT") and are based on analysis conducted by DT.

© FinaMetrica Pty Ltd. Risk tolerance scores were mapped to the funds' strategic asset allocations as at 30.06.2024. The mappings are only for use by financial advisers licensed to use FinaMetrica's risk profiling system and do not constitute financial advisers must satisfy themselves that the funds' current asset allocations reflect the risk/return expectations of the funds when mapped. Brooks Macdonald does pay FinaMetrica for the mappings in the table however these mappings are calculated independently by FinaMetrica. The stated 'DT risk level' is the risk level attributed to the model portfolio by a third party, Distribution Technology Limited ("DT") following DT's analysis. The stated 'DT risk level' is valid as at the stated date; however, market fluctuations can mean the level of risk in the portfolio might change over time. Brooks Macdonald has not verified the risk level attributed to the model portfolio by DT and makes no warranty as to its accuracy. Accordingly, Brooks Macdonald will not accept any liability arising from any reliance on the caterial DT risk level.

This service is provided by Brooks Macdonald Asset Management Limited which is authorised and regulated by the Financial Conduct Authority. Registered in England No 03417519. Registered office: 21 Lombard Street, London, EC3V 9AH.

Brooks Macdonald is a trading name of Brooks Macdonald Group plc used by various companies in the Brooks Macdonald group of companies. Brooks Macdonald Group plc is registered in England No 04402058. Registered office: 21 Lombard Street, London, EC3V 9AH.

More information about the Brooks Macdonald Group can be found at www.brooksmacdonald.com.